

INSTRUCTION MANUAL



CLMManual Tip Cleaner

This manual corresponds to the following reference:

CL8499

Packing list

The following items are included:



Manual Tip Cleaner 1 unit Ref. CL8499



Sponge1 unit Ref. S0354



Brass Wool1 unit Ref. CL6210



Manual 1 unit Ref. 0028694

Sponge

Ref. S0354

The least harmful

cleaning method. Keep

the sponge damp with

working to avoid tip wear.

distilled water when

Features

Select the option to suit your needs and improve the thermal transfer of the tip.



Membrane

Ref. CL7882 Prevents splashing and keeps the work area clean.

ESD Safe Tip Wiper Ref. CL8010

A temperature resistant receptacle lets the operator remove excess solder by gentle tapping or wiping.



Tapping:

No need to hold the base while cleaning tips.

Non-Slip Base

Wiping:



Use the slots to remove remaining particles.

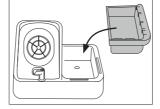
Tap to remove excess solder.

If the tip is very dirty, JBC recommends first cleaning it with the wiper to remove excess solder and then with the brass wool.



Wiper Replacement






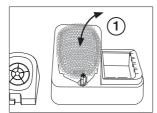
First pull the wiper out.

Then inset the new one.

Wool/Brush Replacement







Depending on the component used, replace the brass wool (1) or brush (2) for a new one.

Membrane Replacement



Loosen the screw and remove the screw, the washer.



Then take out the fixing clamp.



Finally the membrane. Replace the membrane for a new one.

Once the new membrane is positioned, place all the components back again and tighten the screw.

Specifications

CLM

Manual Tip Cleaner

Ref. CL8499

- Total Net Weight: 877 g / 1.93 lb

- Package Dimensions / Weight: 130 x 100 x 98 mm / 936 g 5.12 x 3.92 x 3.86 in / 2.06 lb (Lx W x H)

Complies with CE standards. ESD Safe.



Warranty

JBC's 2 year warranty covers this equipment against all manufacturing defects, including the replacement of defective parts and labour.

Warranty does not cover product wear or misuse. In order for the warranty to be valid, equipment must be returned, postage paid, to the dealer where it was purchased.



This product should not be thrown in the garbage.

In accordance with the European directive 2012/19/EU, electronic equipment at the end of its life must be collected and returned to an authorized recycling facility.





